SHERIFF'S OFFICE
ADA COUNTY
GARY RANEY, SHERIFF

Police Services Bureau
Monthly Report December 2010

Group A NIBRS Crime*

	YTD 2009	YTD 2010	Clearance Rate 2010 YTD	2010 October	2010 November	2010 December
Person Crime*	779	746	61.5%	66	55	50
Property Crime*	1,466	1,478	33.0%	174	107	97
Society Crime*	520	551	89.3%	44	40	37
Total	**2,765**	**2,775**	**51.9%**	**284**	**202**	**184**
Felony	1,214	1,227	48.5%	137	90	91
Misdemeanor	1,549	1,538	54.7%	147	111	92

ACSO Jurisdiction Population
COMPASS 2009: 104,600
COMPASS 2010 (proposed): 101,430
% Change -3.0%

Group A NIBRS Crime Rate YTD (per 1,000)
2009: 26.4
2010: 27.4
% Change 3.5%

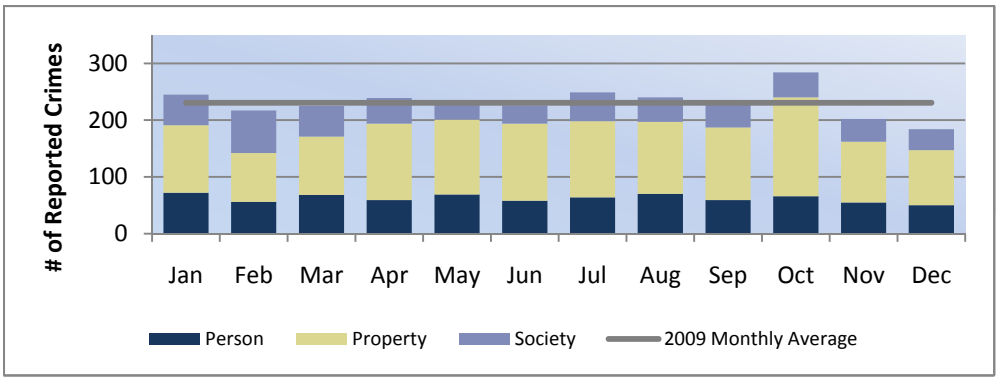

2009 Clearance Rates
Person: 70.6%
Property: 28.9%
Society: 91.9%
Total: 52.5%

Felony: 44.0%
Misdemeanor: 59.1%

As of February 2010

*Group A NIBRS Crime include the Person, Property, and Society offense categories listed below.
*Person Crimes: Assault, Homicide, Kidnapping/ Abduction, Forcible and Non-forcible Sex Offenses
*Property Crimes: Arson, Bribery, Burglary, Counterfeiting/ Forgery, Destruction/ Damage/ Vandalism of Property, Embezzlement, Extortion/ Blackmail, Fraud Offenses, Larceny/ Theft Offenses, Motor Vehicle Theft, Robbery, Stolen Property Offenses
*Society Crimes: Drug/ Narcotic Offenses, Gambling, Pornography/ Obscene Material, Prostitution, Weapon Law Violations

Police Activity

	YTD 2009	YTD 2010	2010 October	2010 November	2010 December
Calls For Service† (Total)	21,149	20,361	1,697	1,509	1,525
Total Response Time	8:02	8:00	8:13	8:11	8:27
Code 3‡ Calls For Service	536	466	27	37	45
Code 3‡ Response Time	4:50	4:49	5:12	4:59	4:38
Proactive Policing†	91,748	85,007	7,059	6,075	5,979
Reports (DR's)	14,741	13,287	1,180	1,034	945
Arrests§	3,126	2,712	234	231	235
Citations	12,335	8,142	602	549	491

December 2010
Top Calls For Service
Burglary Alarm (88)
Auto Accident Non-Injury (73)
Attempt To Locate Reckless Driver (65)
Suspicious Vehicle (63)
Welfare Check (55)
Attempt To Locate Drunk Driver (44)

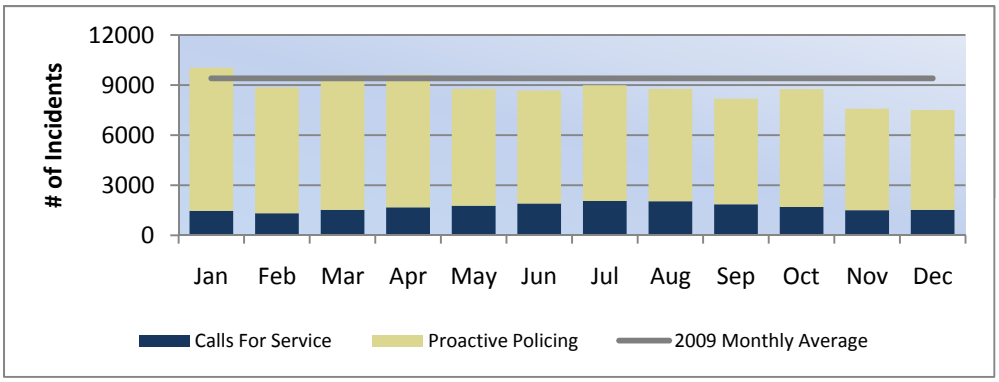

†Calls For Service: Citizen generated calls (911, non-emergency number, and cell phone); obligated time
†Proactive Policing: Traffic stops, field interviews, flag downs, citizen contacts, directed patrols, selective traffic enforcement, & problem solving; unobligated time
‡Code 3: Call requiring an Emergency Response when one or more of the following conditions is believed to exist: situation involves imminent potential for serious injury or death to any persons, in order to prevent or halt a crime of violence, when a serious public hazard exists, or emergency response will enhance the likelihood of apprehending a felony suspect.
§Arrest totals are based on the area in which the original crime occurred.

Property Crime

	YTD		2010		
	2009	2010	October	November	December
Vehicle Burglary	200	334	70	14	17
Residential Burglary	187	194	22	24	16
Commercial Burglary	51	39	2	2	1
Construction Burglary	9	5	0	0	0
Vandalism	359	319	37	20	17
Other**	660	587	43	47	46
Total	**1,466**	**1,478**	**174**	**107**	**97**
Construction Site Check	4,537	3,883	342	211	212
Property/Security Check	17,572	24,134	2,228	2,057	2,167

**Other Property Crimes include:

Arson, Bribery, Counterfeiting/ Forgery, Embezzlement, Extortion/ Blackmail, Fraud, Larceny/ Theft, Motor Vehicle Theft, Robbery, and Stolen Property Offenses

Traffic

	YTD		2010		
	2009	2010	October	November	December
Crashes					
Property Damage	525	487	48	73	42
Personal Injury	328	273	22	23	24
Fatal	4	4	0	0	0
Total	**857**	**764**	**70**	**96**	**66**
Alcohol-Related Crashes	52	49	1	5	5
Traffic Stops	40,957	31,011	2,306	1,977	1,920
DUI Arrests	559	602	46	41	47
Moving Citations	5,085	3,019	229	214	187

December 2010
Crashes by Time of Day

0000-0600 hrs	3
0600-0900 hrs	**14**
0900-1200 hrs	11
1200-1500 hrs	11
1500-1800 hrs	**13**
1800-2100 hrs	8
2100-2400 hrs	5

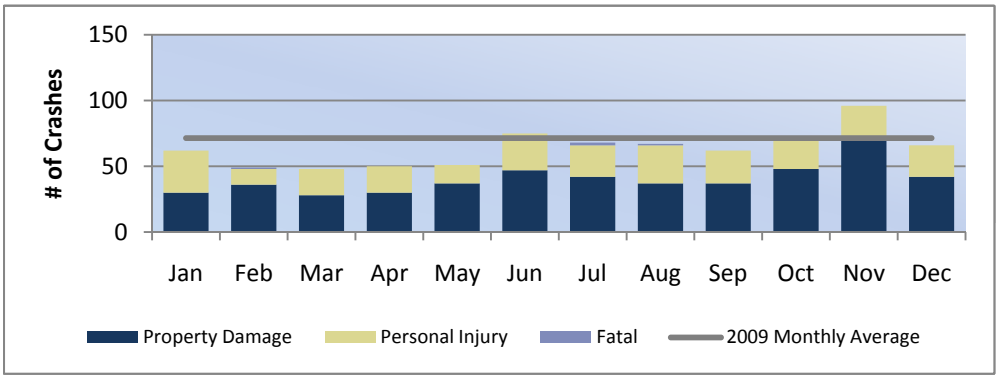

December 2010
Crashes by Day of Week

Sunday	8
Monday	8
Tuesday	6
Wednesday	**12**
Thursday	**14**
Friday	7
Saturday	**11**

December 2010
Top Crash Contributing Circumstances

Speed Too Fast For Conditions (22)
Inattention (16)
Following Too Close (16)
Failed To Yield (9)

October - December 2010
Top Crash Intersections

Highway 44 & Eagle Rd (12)
Chinden Blvd & Eagle Rd (6)
Eagle Rd & Island Wood Dr (4)
Deer Flat Rd & Linder Rd (3)
State St & Highwy 55 (3)
Eagle Rd & Colchester Dr (3)
Columbia Rd & Black Cat Rd (3)
State St & Fisher Park Wy (3)
Cloverdale Rd & Hubbard Rd (3)
Meridian Rd & Columbia Rd (3)
Highway 44 & W State St (3)
Columbia Rd & Locust Grove Rd (3)