SHERIFF'S OFFICE
ADA COUNTY
GARY RANEY, SHERIFF

Police Services Bureau
Monthly Report September 2009

Group A NIBRS Crime*

	YTD			2009		
	2008	2009	Clearance Rate 2009	July	August	September
Person Crime*	683	599	72.3%	85	77	61
Property Crime*	1,300	1,104	27.6%	134	160	130
Society Crime*	380	419	90.0%	42	27	36
Total	**2,363**	**2,122**	**52.5%**	**261**	**264**	**227**
Felony	1,027	935	41.6%	129	143	113
Misdemeanor	1,329	1,185	61.1%	132	121	114

ACSO Jurisdiction Population
COMPASS 2008: 102,440
COMPASS 2009: 104,600
% Change 2.1%

Group A NIBRS Crime Rate YTD (per 1,000)
2008: 23.1
2009: 20.3
% Change -12.1%

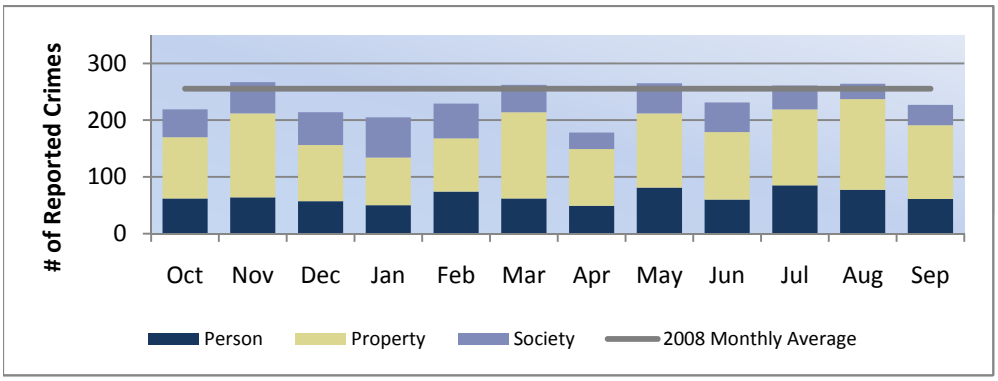

2008 Clearance Rates
Person: 74.6%
Property: 30.3%
Society: 91.5%
Total: 53.9%

Felony: 44.8%
Misdemeanor: 60.8%

*Group A NIBRS Crime include the Person, Property, and Society offense categories listed below.
*Person Crimes: Assault, Homicide, Kidnapping/ Abduction, Forcible and Non-forcible Sex Offenses
*Property Crimes: Arson, Bribery, Burglary, Counterfeiting/ Forgery, Destruction/ Damage/ Vandalism of Property, Embezzlement, Extortion/ Blackmail, Fraud Offenses, Larceny/ Theft Offenses, Motor Vehicle Theft, Robbery, Stolen Property Offenses
*Society Crimes: Drug/ Narcotic Offenses, Gambling, Pornography/ Obscene Material, Prostitution, Weapon Law Violations

Police Activity

	YTD			2009	
	2008	2009	July	August	September
Calls For Service†	16,688	16,320	2,114	2,027	1,855
Total Response Time	8:31	8:08	8:07	7:35	7:52
Code 3‡ Response Time	4:48	5:14	5:20	6:29	4:43
Officer-Initiated†	39,513	47,181	5,013	5,257	5,206
Proactive†	18,287	20,762	2,117	2,277	2,338
Reports (DR's)	11,775	11,410	1,381	1,314	1,151
Arrests§	2,317	2,436	303	294	230
Citations	8,680	9,669	902	1,089	1,008

September 2009
Top Calls For Service
Welfare Check
Burglary Alarm
Attempt To Locate Drunk Driver
Attempt To Locate Reckless Driver
Suspicious Vehicle

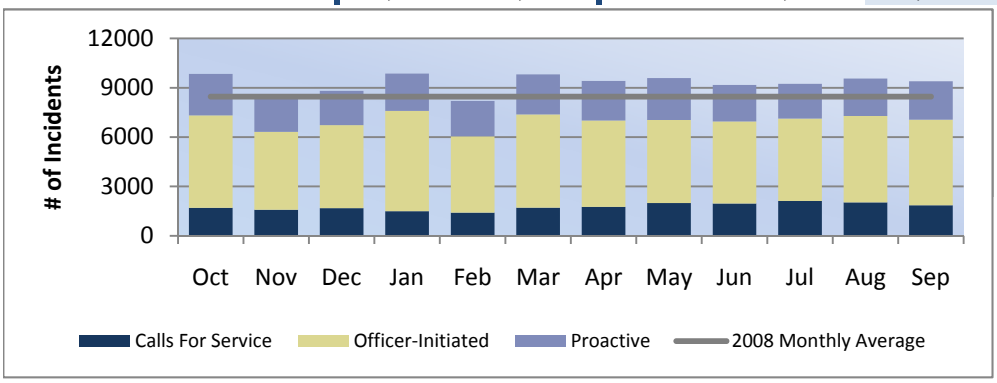

†Calls For Service: Citizen generated calls (911, non-emergency number, and cell phone); obligated time
†Officer-Initiated: Traffic stops, field interviews, flag downs, & citizen contacts; unobligated time
†Proactive: Directed patrols, selective traffic enforcement, & problem solving; unobligated time
‡Code 3: Call requiring an Emergency Response when one or more of the following conditions is believed to exist: situation involves imminent potential for serious injury or death to any persons, in order to prevent or halt a crime of violence, when a serious public hazard exists, or emergency response will enhance the likelihood of apprehending a felony suspect.
§Arrest totals are based on the area in which the original crime occurred.

Property Crime

	YTD 2008	YTD 2009	2009 September
Vehicle Burglary	208	167	21
Residential Burglary	169	148	20
Commercial Burglary	49	28	3
Construction Burglary	24	7	0
Vandalism	292	261	24
Other**	558	493	62
Total	**1,300**	**1,104**	**130**
Construction Site Check#	5,142	3,587	324
Property/Security Check	8,130	11,564	1,323

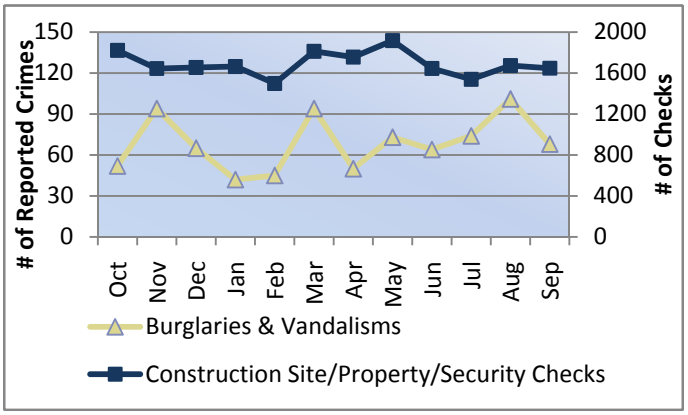

**Other Property Crimes include:
Arson, Bribery, Counterfeiting/ Forgery, Embezzlement, Extortion/ Blackmail, Fraud, Larceny/ Theft, Motor Vehicle Theft, Robbery, and Stolen Property Offenses

Tracking of Construction Site Checks began in March 2007.

Traffic

	YTD 2008	YTD 2009	2009 July	2009 August	2009 September
Crashes					
Property Damage	426	368	34	38	32
Personal Injury	265	243	23	30	26
Fatal	3	3	0	0	1
Total	**694**	**614**	**57**	**68**	**59**
Alcohol-Related Crashes	56	38	5	3	5
Traffic Stops	22,859	30,869	3,009	3,303	3,411
DUI Arrests	364	449	43	58	36
DWP Citations	670	900	94	96	116
Moving Citations	3,793	4,088	347	401	451

September 2009
Crashes by Time of Day

0000-0600 hrs	5
0600-0900 hrs	**11**
0900-1200 hrs	**10**
1200-1500 hrs	4
1500-1800 hrs	**16**
1800-2100 hrs	7
2100-2400 hrs	6

September 2009
Crashes by Day of Week

Sunday	3
Monday	2
Tuesday	11
Wednesday	**18**
Thursday	3
Friday	**12**
Saturday	10

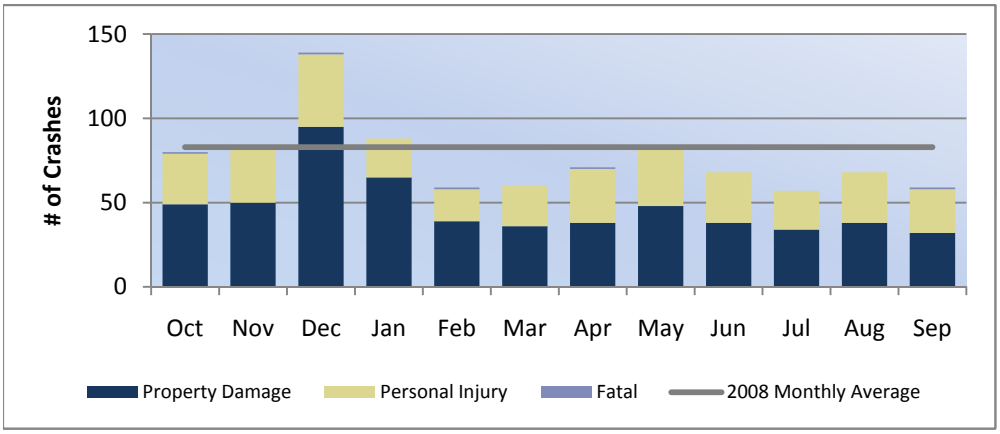

September 2009
Top Crash Contributing Circumstances

Following Too Close
Inattention

Failed To Yield

July - September 2009
Top Crash Intersections

State St & Linder Rd
Linder Rd & Deer Flat Rd
Eagle Rd & Chinden Blvd