City of Star Police
Monthly Report March 2013

Group A NIBRS Crime*

	YTD		Clearance Rate 2013 YTD	Past 3 Months		
	2012	2013		January	February	March
Person Crime*	10	14	57.1%	4	5	5
Property Crime*	27	34	17.6%	7	11	16 high
Society Crime*	3	21	81.0%	6 high	8 high	7 high
Total	**40**	**69**	**44.9%**	**17**	**24 high**	**28 high**
Felony	19	23	47.8%	4	9	10
Misdemeanor	21	46	43.5%	13	15	18 high

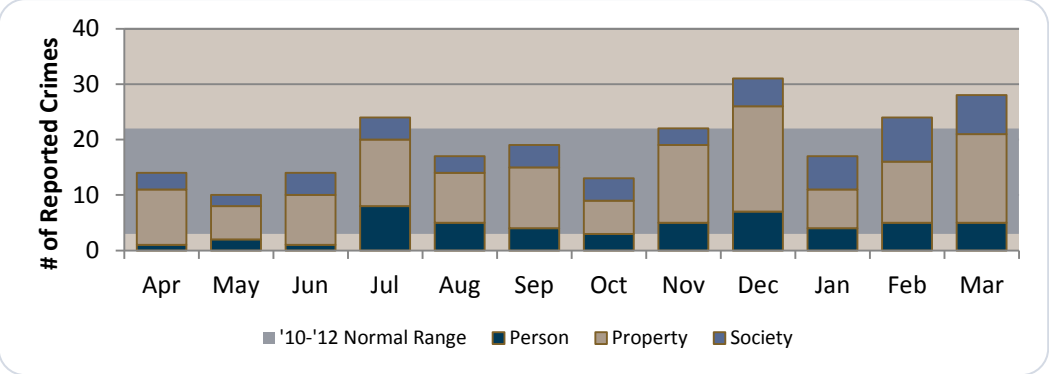

*Group A NIBRS Crime include the Person, Property, and Society offense categories listed below.
*Person Crimes: Assault, Homicide, Kidnapping/ Abduction, Forcible and Non-forcible Sex Offenses
*Property Crimes: Arson, Bribery, Burglary, Counterfeiting/ Forgery, Destruction/ Damage/ Vandalism of Property, Embezzlement, Extortion/ Blackmail, Fraud Offenses, Larceny/ Theft Offenses, Motor Vehicle Theft, Robbery, Stolen Property Offenses
*Society Crimes: Drug/ Narcotic Offenses, Gambling, Pornography/ Obscene Material, Prostitution, Weapon Law Violations

Police Activity

	YTD		Past 3 Months		
	2012	2013	January	February	March
Calls For Service† (Total)	256	345	109	104	132 high
Total Response Time	6:37	6:27	6:56	5:36	6:43
Code 3‡ Calls For Service	4	3	0	0	3
Code 3‡ Response Time	3:56	3:15	N/A	N/A	3:15
Proactive Policing†	1,687	2,091	707	669	715
Reports (DR's)	116	134	43	38	53 high
Arrests§	31	52	16	14	22 high
Citations	162	156	51	39	66

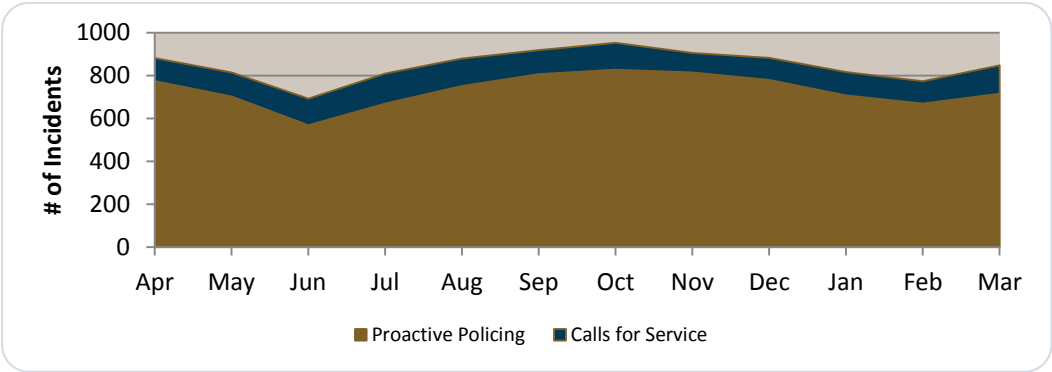

City of Star Population

COMPASS 2012: 6,030
COMPASS 2013: 6,480
% Change 7.5%

Group A NIBRS Crime Rate YTD (per 1,000)

2012: 6.6
2013: 10.6
% Change 60.5%

2012 Clearance Rates
(as of March 2013)

Person: 76.1%
Property: 22.0%
Society: 82.9%
Total: 44.6%
Felony: 27.5%
Misdemeanor: 53.3%

Note: High and Low designations are based on the normal ranges of the monthly totals for the previous 3 years.

March 2013
Top Calls For Service

Animal Problem (11)
Suspicious Situation (9)
Theft (7)
Fraud (6)
Welfare Check (6)
Citizen Assist (6)
Alarm (6)

†Calls For Service: Citizen generated calls (911, non-emergency number, and cell phone); obligated
†Proactive Policing: Traffic stops, field interviews, flag downs, citizen contacts, directed patrols, selective traffic enforcement, & problem solving; unobligated time
‡Code 3: Call requiring an Emergency Response when one or more of the following conditions is believed to exist: situation involves imminent potential for serious injury or death to any persons, in order to prevent or halt a crime of violence, when a serious public hazard exists, or emergency response will enhance the likelihood of apprehending a felony suspect.
§Arrest totals are based on the area in which the original crime occurred.

Selected Crimes/Incidents

	YTD		Past 3 Months		
	2012	2013	January	February	March
Burglary: Vehicle	12	3	0	1	2
Residential	2	3	0	1	2 high
Commercial	0	2	1	1	0
Vandalism	5	3	1	1	1
Domestic Battery/Assault	4	5	1	3	1
Property/Security/ Construction Site Checks	945	1,158	409	373	376
Welfare Check Incidents	31	26	9	9	8
Suicide-Related Incidents**	3	5	4	1	0
Mental Hold Incidents	0	1	1 high	0	0

***Suicide-Related Incidents include Suicide, Attempted Suicide, Suicidal Subject, Hanging, and Overdose. (Please note that overdoses can be accidental or intentional.)*

Juvenile Crime
(by # of juveniles)



Traffic

	YTD		Past 3 Months		
	2012	2013	January	February	March
Total Crashes	**5**	**6**	**2**	**2**	**2**
Property Damage	3	4	2	2	0
Personal Injury	2	2	0	0	2
Fatal	0	0	0	0	0
Alcohol-Related Crashes	0	2	0	1 high	1 high
Traffic Stops	383	529	162	163	204
DUI Arrests	7	8	1	2	5 high
Moving Citations	63	63	22	20	21

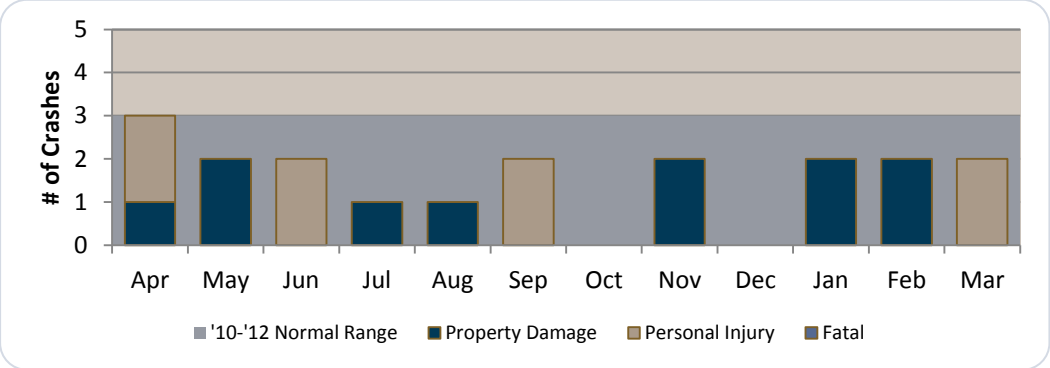

March 2013

Crashes by Time of Day

0000-0600 hrs	0
0600-0900 hrs	0
0900-1200 hrs	**2**
1200-1500 hrs	0
1500-1800 hrs	0
1800-2100 hrs	0
2100-0000 hrs	0

Crashes by Day of Week

Sunday	0
Monday	0
Tuesday	0
Wednesday	0
Thursday	0
Friday	0
Saturday	**2**

Top Crash Contributing Circumstances

Failed to Yield (1)
Failed to Obey Stop Sign (1)
Alcohol Impaired (1)
Drug Impaired (1)

January - December 2012

Top Crash Intersections

1st St & Star Rd (2)
Star Rd & State St (2)
State St & Taurus Way (2)
Main St & Star Rd (2)
Star Rd & Hercules Dr (2)