SHERIFF'S OFFICE
ADA COUNTY
GARY RANEY, SHERIFF

Police Services Bureau
Monthly Report November 2010

Group A NIBRS Crime*

	YTD 2009	YTD 2010	Clearance Rate 2010 YTD	2010 September	2010 October	2010 November
Person Crime*	713	697	60.0%	59	64	54
Property Crime*	1,358	1,389	31.7%	127	175	107
Society Crime*	491	512	89.5%	42	44	39
Total	**2,562**	**2,598**	**50.7%**	**228**	**283**	**200**
Felony	1,128	1,139	46.6%	119	138	89
Misdemeanor	1,432	1,450	54.0%	108	145	110

ACSO Jurisdiction Population
COMPASS 2009: 104,600
COMPASS 2010 (proposed): 101,430
% Change -3.0%

Group A NIBRS Crime Rate YTD (per 1,000)
2009: 24.5
2010: 25.6
% Change 4.6%

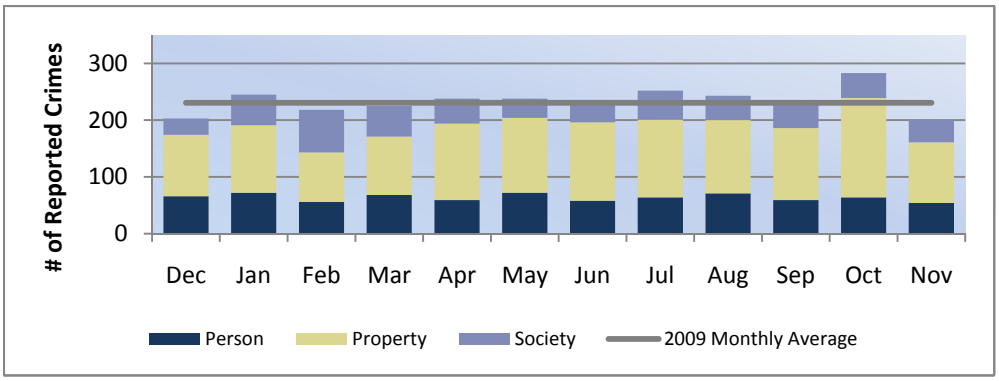

2009 Clearance Rates
Person: 70.6%
Property: 28.9%
Society: 91.9%
Total: 52.5%

Felony: 44.0%
Misdemeanor: 59.1%

As of February 2010

*Group A NIBRS Crime include the Person, Property, and Society offense categories listed below.
*Person Crimes: Assault, Homicide, Kidnapping/ Abduction, Forcible and Non-forcible Sex Offenses
*Property Crimes: Arson, Bribery, Burglary, Counterfeiting/ Forgery, Destruction/ Damage/ Vandalism of Property, Embezzlement, Extortion/ Blackmail, Fraud Offenses, Larceny/ Theft Offenses, Motor Vehicle Theft, Robbery, Stolen Property Offenses
*Society Crimes: Drug/ Narcotic Offenses, Gambling, Pornography/ Obscene Material, Prostitution, Weapon Law Violations

Police Activity

	YTD 2009	YTD 2010	2010 September	2010 October	2010 November
Calls For Service† (Total)	19,486	18,836	1,861	1,697	1,509
Total Response Time	8:02	7:58	7:52	8:13	8:11
Code 3‡ Calls For Service	497	421	41	27	37
Code 3‡ Response Time	4:39	4:50	5:02	5:12	4:59
Proactive Policing†	84,407	79,028	6,324	7,059	6,075
Reports (DR's)	13,656	12,226	1,078	1,167	1,008
Arrests§	2,901	2,443	195	229	225
Citations	11,568	7,635	559	602	536

November 2010
Top Calls For Service
Auto Accident Non-Injury (93)
Burglary Alarm (77)
Welfare Check (64)
Attempt To Locate Drunk Driver (58)
Attempt To Locate Reckless Driver (47)
Suspicious Vehicle (45)

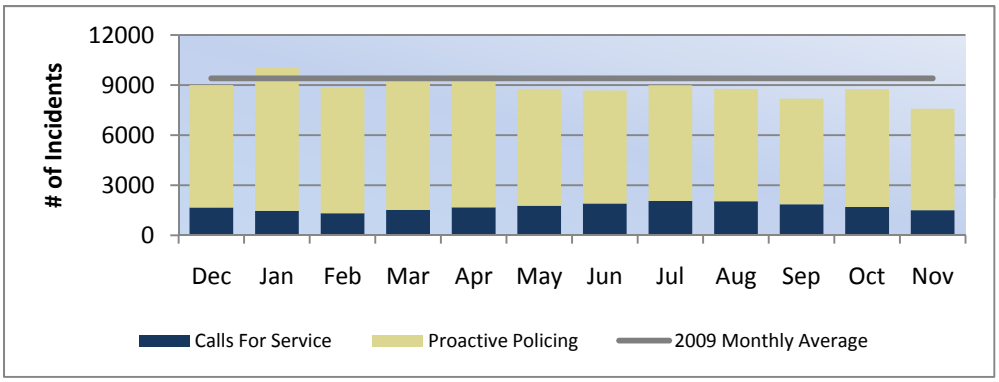

†Calls For Service: Citizen generated calls (911, non-emergency number, and cell phone); obligated time
†Proactive Policing: Traffic stops, field interviews, flag downs, citizen contacts, directed patrols, selective traffic enforcement, & problem solving; unobligated time
‡Code 3: Call requiring an Emergency Response when one or more of the following conditions is believed to exist: situation involves imminent potential for serious injury or death to any persons, in order to prevent or halt a crime of violence, when a serious public hazard exists, or emergency response will enhance the likelihood of apprehending a felony suspect.
§Arrest totals are based on the area in which the original crime occurred.

Property Crime

	YTD		2010		
	2009	2010	September	October	November
Vehicle Burglary	189	316	32	70	14
Residential Burglary	180	179	17	21	24
Commercial Burglary	35	38	0	2	2
Construction Burglary	9	5	0	0	0
Vandalism	329	303	29	37	20
Other**	616	548	49	45	47
Total	**1,358**	**1,389**	**127**	**175**	**107**
Construction Site Check	4,246	3,671	253	342	211
Property/Security Check	15,348	21,967	1,963	2,228	2,057

**Other Property Crimes include:

Arson, Bribery, Counterfeiting/ Forgery, Embezzlement, Extortion/ Blackmail, Fraud, Larceny/ Theft, Motor Vehicle Theft, Robbery, and Stolen Property Offenses

Traffic

	YTD		2010		
	2009	2010	September	October	November
Crashes					
Property Damage	443	444	37	48	72
Personal Injury	303	248	25	22	22
Fatal	4	4	0	0	0
Total	**750**	**696**	**62**	**70**	**94**
Alcohol-Related Crashes	48	44	5	1	5
Traffic Stops	38,308	29,091	2,021	2,306	1,977
DUI Arrests	525	554	36	46	41
Moving Citations	4,751	2,825	235	229	207

November 2010
Crashes by Time of Day

0000-0600 hrs	9
0600-0900 hrs	**18**
0900-1200 hrs	13
1200-1500 hrs	7
1500-1800 hrs	**17**
1800-2100 hrs	**17**
2100-2400 hrs	13

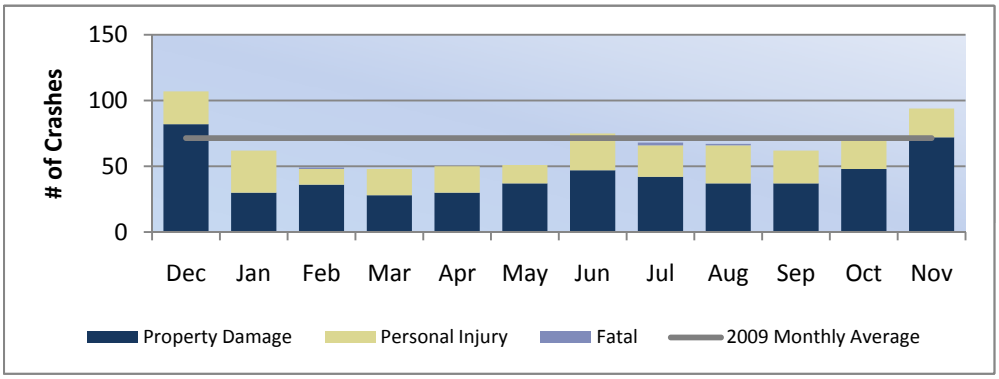

November 2010
Crashes by Day of Week

Sunday	17
Monday	**20**
Tuesday	**27**
Wednesday	6
Thursday	8
Friday	6
Saturday	10

November 2010
Top Crash Contributing Circumstances

Speed Too Fast For Conditions (31)
Following Too Close (25)
Failed To Yield (11)
Inattention (9)

July - September 2010
Top Crash Intersections

Highway 44 & Eagle Rd (5)
State St & Linder Rd (5)
Chinden Blvd & Linder Rd (4)
Eagle Rd & Riverside Dr (3)
Highway 44 & W State St (3)
State St & Highway 55 (3)
Emmett Hwy & Beacon Light Rd (3)
Amity Rd & Five Mile Rd (3)
Chinden Blvd & Fox Run Ave (3)