Police Services Bureau
Monthly Report January 2012

Group A NIBRS Crime*

	YTD 2011	YTD 2012	Clearance Rate 2012 YTD	2011 November	2011 December	2012 January
Person Crime*	54	38	57.9%	61	67	38
Property Crime*	90	113	23.0%	104	121	113
Society Crime*	82	61	77.0%	35	59	61
Total	**226**	**212**	**44.8%**	**200**	**247**	**212**
Felony	87	85	34.1%	71	78	85
Misdemeanor	139	127	52.0%	129	169	127

ACSO Jurisdiction Population
COMPASS 2011: 102,020
(2012 Population Estimates Not Available)

Group A NIBRS Crime Rate YTD (per 1,000)
2011: 2.2
2012: 2.1
% Change -6.2%

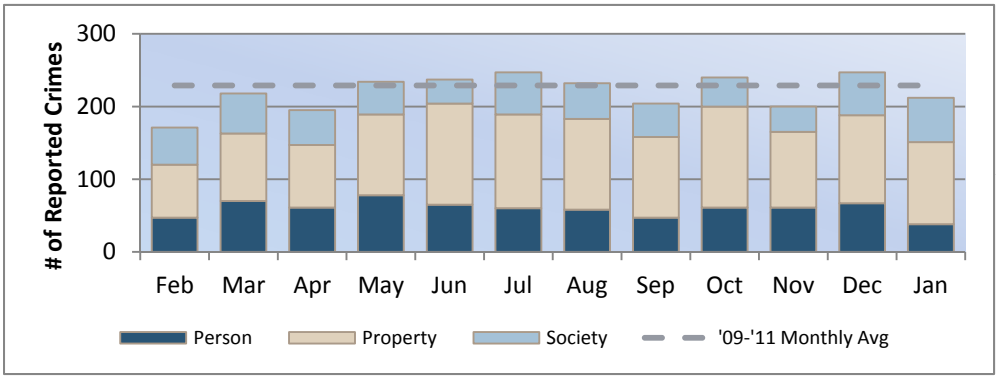

2011 Clearance Rates
Person: 70.9%
Property: 31.5%
Society: 91.8%
Total: 56.0%

Felony: 48.7%
Misdemeanor: 60.8%

As of February 2012

*Group A NIBRS Crime include the Person, Property, and Society offense categories listed below.
*Person Crimes: Assault, Homicide, Kidnapping/ Abduction, Forcible and Non-forcible Sex Offenses
*Property Crimes: Arson, Bribery, Burglary, Counterfeiting/ Forgery, Destruction/ Damage/ Vandalism of Property, Embezzlement, Extortion/ Blackmail, Fraud Offenses, Larceny/ Theft Offenses, Motor Vehicle Theft, Robbery, Stolen Property Offenses
*Society Crimes: Drug/ Narcotic Offenses, Gambling, Pornography/ Obscene Material, Prostitution, Weapon Law Violations

Police Activity

	YTD 2011	YTD 2012	2011 November	2011 December	2012 January
Calls For Service† (Total)	1,459	1,474	1,420	1,467	1,474
Total Response Time	8:18	8:52	8:20	8:17	8:52
Code 3‡ Calls For Service	39	40	39	42	40
Code 3‡ Response Time	5:06	3:55	4:32	4:22	3:55
Proactive Policing†	6,860	7,171	7,272	7,207	7,171
Reports (DR's)	1,046	1,080	985	1,024	1,080
Arrests§	201	219	186	323	219
Citations	642	653	663	641	653

January 2012
Top Calls For Service
Auto Accident Non-Injury (76)
Welfare Check (74)
Citizen Assist (61)
Suspicious Vehicle (57)
Attempt To Locate Reckless Driver (50)
Burglary Alarm (42)

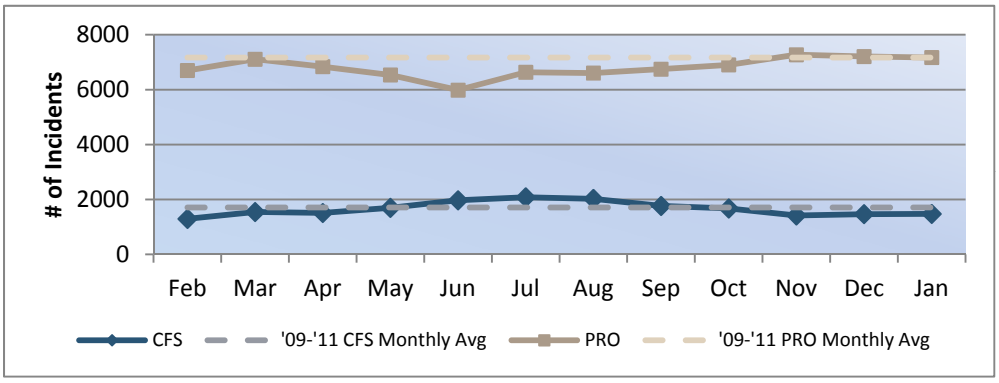

†Calls For Service: Citizen generated calls (911, non-emergency number, and cell phone); obligated time
†Proactive Policing: Traffic stops, field interviews, flag downs, citizen contacts, directed patrols, selective traffic enforcement, & problem solving; unobligated time
‡Code 3: Call requiring an Emergency Response when one or more of the following conditions is believed to exist: situation involves imminent potential for serious injury or death to any persons, in order to prevent or halt a crime of violence, when a serious public hazard exists, or emergency response will enhance the likelihood of apprehending a felony suspect.
§Arrest totals are based on the area in which the original crime occurred.

Property Crime

	YTD		2011		2012
	2011	2012	November	December	January
Vehicle Burglary	19	33	10	22	33
Residential Burglary	14	7	7	12	7
Commercial Burglary	3	4	5	1	4
Construction Burglary	0	0	0	0	0
Vandalism	16	24	29	34	24
Theft	29	28	34	29	28
Other**	9	17	19	23	17
Total	**90**	**113**	**104**	**121**	**113**
Construction Site Check	202	228	218	259	228
Property/Security Check	2,328	2,050	1,993	1,951	2,050

**Other Property Crimes include:

Arson, Bribery, Counterfeiting/ Forgery, Embezzlement, Extortion/ Blackmail, Fraud, Motor Vehicle Theft, Robbery, and Stolen Property Offenses

Traffic

	YTD		2011		2012
	2011	2012	November	December	January
Crashes					
Property Damage	54	51	44	39	51
Personal Injury	30	21	20	19	21
Fatal	0	1	1	0	1
Total	**84**	**73**	**65**	**58**	**73**
Alcohol-Related Crashes	7	5	5	11	5
Traffic Stops	2,423	2,678	2,769	2,875	2,678
DUI Arrests	39	38	32	45	38
Moving Citations	239	204	244	218	204

January 2012
Crashes by Time of Day

0000-0600 hrs	6
0600-0900 hrs	**22**
0900-1200 hrs	10
1200-1500 hrs	6
1500-1800 hrs	**16**
1800-2100 hrs	9
2100-2400 hrs	4

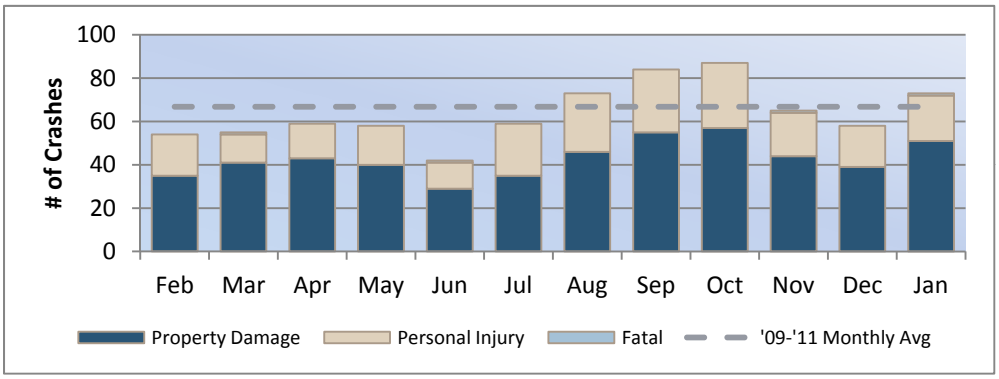

January 2012
Crashes by Day of Week

Sunday	3
Monday	**17**
Tuesday	10
Wednesday	**21**
Thursday	8
Friday	9
Saturday	5

October - December 2011
Top Crash Intersections

Eagle Rd & Highway 44 (7)
Eagle Rd & Chinden Blvd (7)
State St & Linder Rd (6)
Eagle Rd & Rivershore Ln (4)
Highway 44 & Parkinson St (4)
State St & Park Ln/ Old Valley Rd (4)
Chinden Blvd & Locust Grove Rd (4)
Linder Rd & Deer Flat Rd (3)
Lake Hazel Rd & Five Mile Rd (3)
Cloverdale Rd & Victory Rd (3)
Meridian Rd & Lake Hazel Rd (3)
Chinden Blvd & Meridian Rd (3)
Ten Mile Rd & Interstate 84 (3)

January 2012
Top Crash Contributing Circumstances

Speed Too Fast For Conditions (27)
Inattention (15)
Following Too Close (11)
Failed to Yield (9)