SHERIFF'S OFFICE
ADA COUNTY
GARY RANEY, SHERIFF

Police Services Bureau
Monthly Report February 2008

Group A NIBRS Crime*

	YTD			2007	2008	
	2007	2008	Clearance Rate 2008	December	January	February
Person Crime*	123	134	62.3%	86	72	62
Property Crime*	334	233	16.6%	187	128	105
Society Crime*	90	107	91.3%	54	64	43
Total	**547**	**474**	**46.4%**	**327**	**264**	**210**
Felony	263	209	31.7%	144	118	91
Misdemeanor	282	264	58.5%	183	146	118

ACSO Jurisdiction Population
COMPASS 2007: 98,253
Projection 2008: 99,936
% Change 1.7%

Group A NIBRS Crime Rate YTD (per 1,000)
2007: 5.6
2008: 4.7
% Change -14.8%

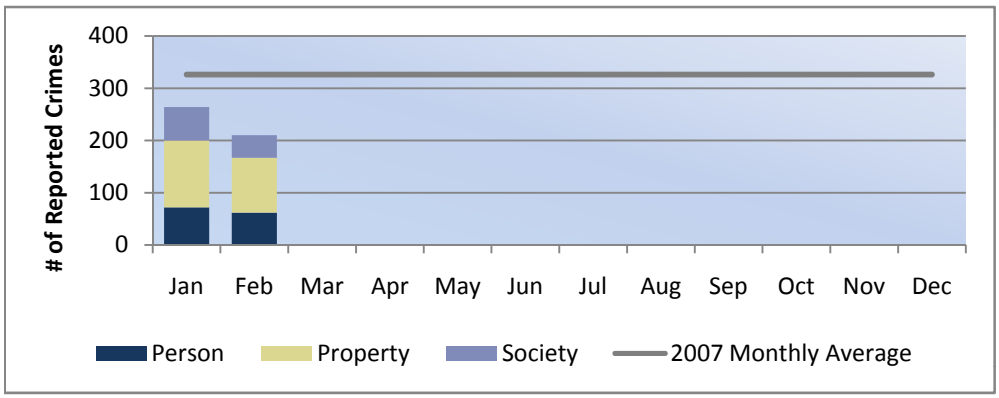

2007 Clearance Rates
Person: 68.3%
Property: 26.0%
Society: 94.5%
Total: 48.5%

Felony: 42.0%
Misdemeanor: 53.8%

*Group A NIBRS Crime include the Person, Property, and Society offense categories listed below.
*Person Crimes: Assault, Homicide, Kidnapping/ Abduction, Forcible and Non-forcible Sex Offenses
*Property Crimes: Arson, Bribery, Burglary, Counterfeiting/ Forgery, Destruction/ Damage/ Vandalism of Property, Embezzlement, Extortion/ Blackmail, Fraud Offenses, Larceny/ Theft Offenses, Motor Vehicle Theft, Robbery, Stolen Property Offenses
*Society Crimes: Drug/ Narcotic Offenses, Gambling, Pornography/ Obscene Material, Prostitution, Weapon Law Violations

Police Activity

	YTD		2007	2008	
	2007	2008	December	January	February
Calls For Service†	2,856	3,070	1,584	1,655	1,415
Total Response Time	9:23	9:04	9:20	9:24	8:40
Code 3‡ Response Time	4:11	5:15	6:58	4:08	6:29
Officer-Initiated†	7,021	7,912	3,697	3,946	3,966
Proactive†	1,605	4,131	2,065	2,126	2,005
Reports (DR's)	2,564	2,599	1,385	1,327	1,272
Citations	1,605	1,589	850	813	776

February 2008
Top Calls For Service
Check For Reckless Driver
Auto Accident Non-injury
Burglary Alarm
Suspicious Vehicle
Welfare Check

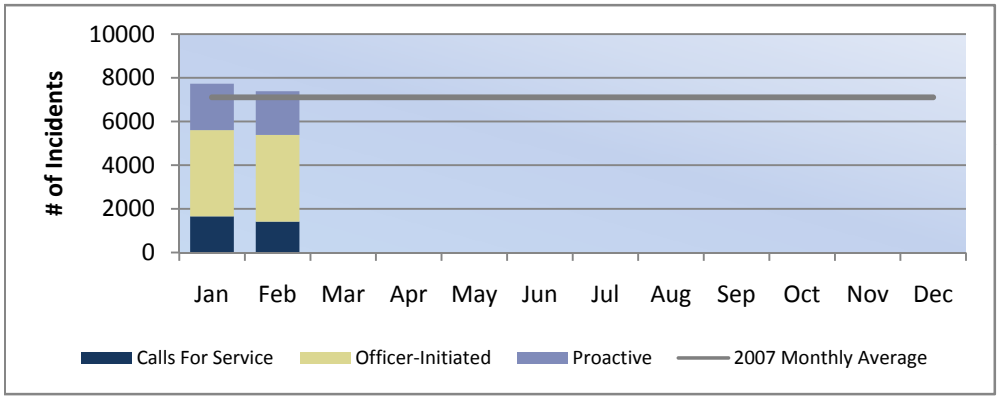

†Calls For Service: Citizen generated calls (911, non-emergency number, and cell phone); obligated time
†Officer-Initiated: Traffic stops, field interviews, flag downs, & citizen contacts; not obligated time
†Proactive: Directed patrols, selective traffic enforcement, & problem solving; not obligated time
‡Code 3: Call requiring an Emergency Response when one or more of the following conditions is believed to exist: situation involves imminent potential for serious injury or death to any persons, in order to prevent or halt a crime of violence, when a serious public hazard exists, or emergency response will enhance the likelihood of apprehending a felony suspect.

Property Crime

	YTD 2007	YTD 2008	2008 February
Vehicle Burglary	44	27	13
Residential Burglary	28	24	8
Commercial Burglary	9	5	2
Construction Burglary	15	7	3
Vandalism	64	46	20
Other**	174	124	59
Total	**334**	**233**	**105**
Construction Site Check#	0	1,433	641
Property/Security Check	1,276	1,826	915

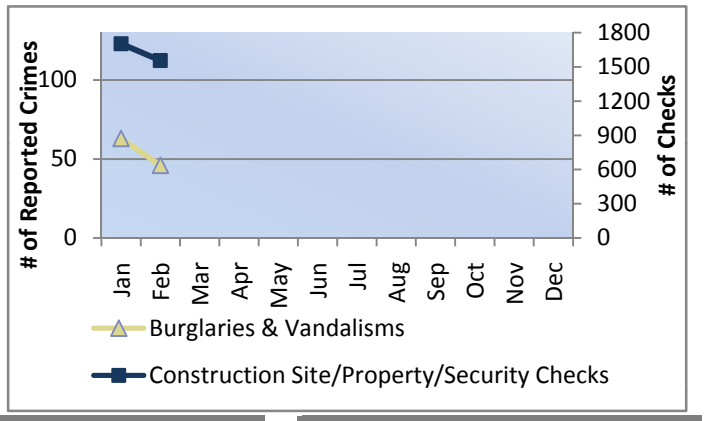

**Other Property Crimes include:
Arson, Bribery, Counterfeiting/ Forgery, Embezzlement, Extortion/ Blackmail, Fraud, Larceny/ Theft, Motor Vehicle Theft, Robbery, and Stolen Property Offenses

Tracking of Construction Site Checks began in March 2007.

Traffic

	YTD 2007	YTD 2008	2007 December	2008 January	2008 February
Crashes					
Property Damage	91	117	67	84	33
Personal Injury	56	53	46	39	14
Fatal	3	2	1	1	1
Total	**150**	**172**	**114**	**124**	**48**
Alcohol-Related Crashes	16	4	8	1	3
Traffic Stops	3,625	4,364	2,086	2,214	2,150
DUI Arrests	59	68	39	32	36
DWP Citations	117	154	98	83	71
Moving Citations	885	668	385	331	337

February 2008
Crashes by Time of Day

0000-0600 hrs	9
0600-0900 hrs	**14**
0900-1200 hrs	7
1200-1500 hrs	3
1500-1800 hrs	**12**
1800-2100 hrs	1
2100-2400 hrs	2

February 2008
Crashes by Day of Week

Sunday	**10**
Monday	2
Tuesday	0
Wednesday	**16**
Thursday	6
Friday	8
Saturday	6

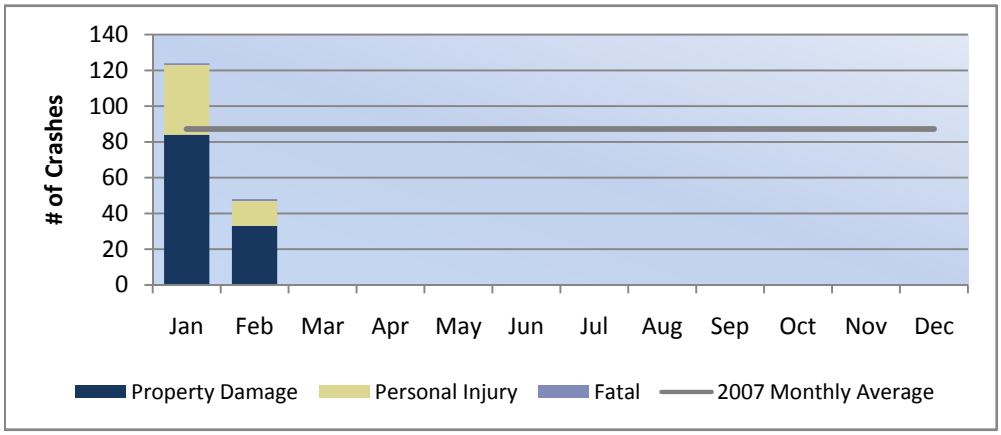

February 2008
Top Crash Contributing Circumstances

Speed Too Fast For Conditions
Inattention

Following Too Close

October - December 2007
Top Crash Intersections

Highway 44 & Eagle Rd
Meridian Rd & Amity Rd
Highway 44 & Riverside Dr/ Edgewood Ln
Chinden Blvd & Star Rd
Highway 44 & Highway 55
State St & Linder Rd
Meridian Rd & Columbia Rd
Highway 44 & Horseshoe Bend Rd
Highway 44 & Emmett Hwy